MWPS-72507 500 Ewe and Lamb Feeding Barn

This plan illustrates a building designed for lambing and lamb finishing of a 500 ewe flock once each year or a 1000 ewe flock on a multiple lambing schedule.

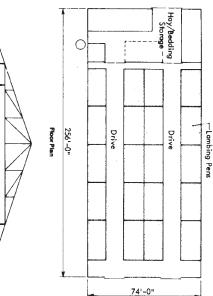
CAUTION!

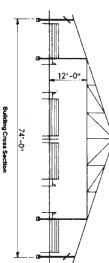
Additional professional services will be required to tailor this plan to your situation, including but not limited to: assurance of compliance with codes and regulations; review of specifications for materials and equipment; supervision of site selection, bid letting and construction; and provision for utilities, waste management, roads or other access. **Furthermore, any deviation from the given specifications may result in structural failure, property damage, and personal injury including loss of life.**

WARRANTY DISCLAIMER

This plan provides conceptual information only. **Neither midwest plan service nor any of the cooperating land-grant universities, or their respective agents or employees, have made, and do not hereby make, any representation, warranty or covenant with respect to the specifications in this plan.** Additional professional services will be required to tailor this plan to your situation, including but not limited to: assurance of compliance with codes and regulations; review of specifications for materials and equipment; supervision of site selection, bid letting and construction; and provision for utilities, waste management, roads or other access.

MIDWEST PLAN SERVICE		
Cooperative Extension Work in Agriculture and Home Economics and Agricultural Experiment Stations of North Central Region - USDA Cooperating		
500 Ewe and Lamb Feeding Barn		
Title Page		
midwest plan no. 72507		





Phan MWDS-72507 This plan illustrates a building designed for lambing and lamb finishing of a 500 ewe flock once each year or a 1000 ewe flock on a multiple lambing schedule.

Building Space and Animal Cycles Eves are brought in the building during the last stages of gestation. 14.18 were are placed in each 12 2.24 pen. As lambing begins, new lambs and eves are placed in lambing jugs located in each pen for one or two days and then returned to the pen. After lambing eves can be separated into single and twin groups with restors for accordingly. At weaning eves are moved to pasture or separate facilities and lamba are finished out. An alternative management scheme would be to keep eves in the building vase round and raise lambs elsewhere. See building use schedule.

Manure Management Use straw, wood shavings or sawdust as bedding material. Clean pens once each week. Pen partitions are portable (or on hinges) to allow access to the pens with the manure handling equipment. Labor for manure handling management is relatively high with this plan.

Freed Manugement This plan assumes rations will consist largely of ground hay and grain for both ewes and lambs dur-ing finishing Bunks are designed for group feeding ing finishing Bunks are designed for group feeding –15" ewe or approximately 10" /amb.

500 Ewe Building Use Schedule---Once a Year Lambing--- 2 Year Schedule

Breed Ewes Breed Ewes	bing Lambs Empty G Lambing Lambs Empty

1.

7		L.
	ł.	+_
		+"
		₹
		►
		5
	One Year	f
	ลี	÷
	ř	<u>ب</u>
	2	T
	ļ	÷.
		T,
		0
Ì		tot n p
1	L	+
_	F.	+
1		<i>د</i>
	One Year	3
		+
		₽
		3
		t.
	e	+
	eo	L
	7	Þ
		To.
		to
		10 S +
		Z
1		То

1000 Ewe Building Use Schedule — 3 Lambings in 2 Years

Pasture	Pas	5	_	ute		T		Pasture	Pas	5
Ewes to	Ēw	íes	Ewes	ਰ	Ewes to	Ewes		Ewes to	Ew	Ewes
	Group 1				Group 2		-		Group 1	
Lambs	E G Lambing	G	m	Lambs	Lambing	G	E	Lambs	Lambing	G
Ŧ	Group 2			Ţ	Group 1			1	Group 2	
	Breed			-	Breed			-	Breed	
							1			

G -- Gestation E -- Empty 🖾 -- Building In Use

6 Pages plus Plan No. Page 50' Truss Sheet mmps - 72507 1 of 8 Copyright 0 1979 Midwest Plan Service, Amee. IA 50011

Page 1 of 8

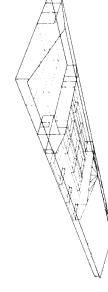
500 EWE and LAMB FEEDING BARN

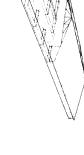
Facilities

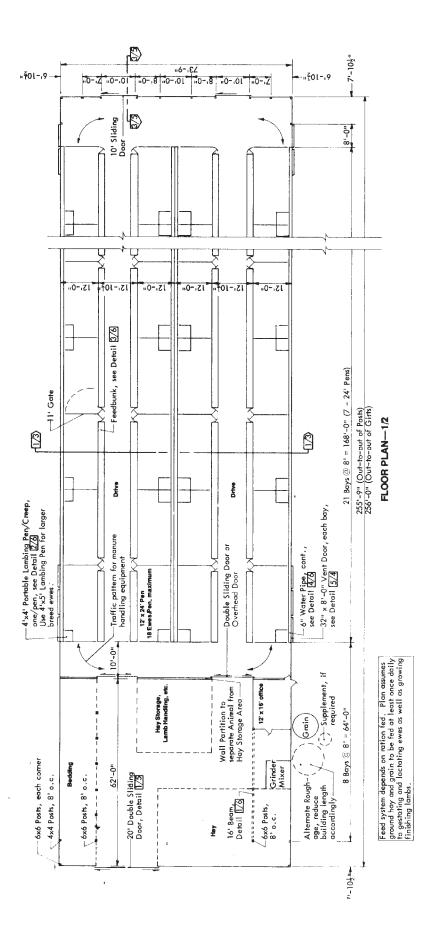


1 1



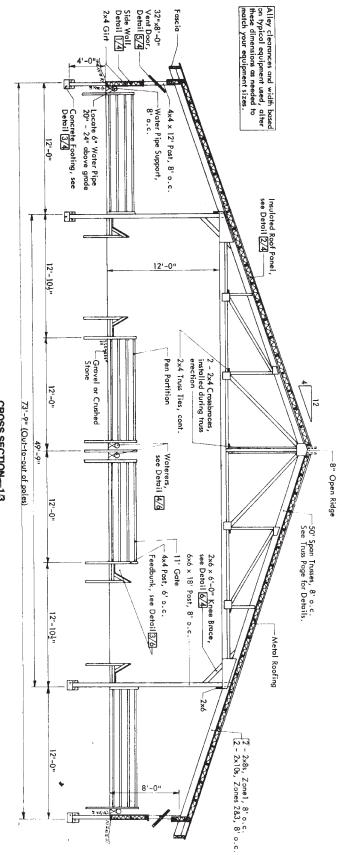






RVICE	-
N SEF	
IDWEST PLAN SERVICE	a mana aka shi kana aka kutan da ana ay me anga a menerara n
WEST	
MID	
Sdrivi	

500 EWE and LAMB FEEDING BARN Per Plan No Copyright 6 1973 Midwest Plan Service, Amer. A 3601



1

CROSS SECTION-1/3

MUDEST PLAN SERVICE

Rev. Plan No Page mwps- **72507 3** or 8 Copyright © 1979 Midweat Plan Service, Amee, IA S0011 500 EWE and LAMB FEEDING BARN

